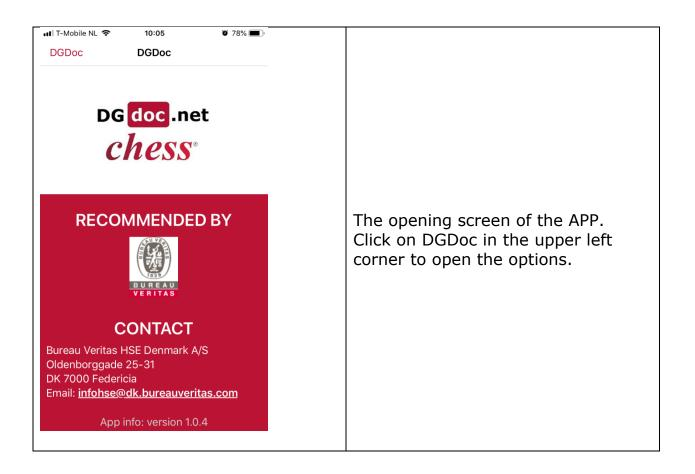
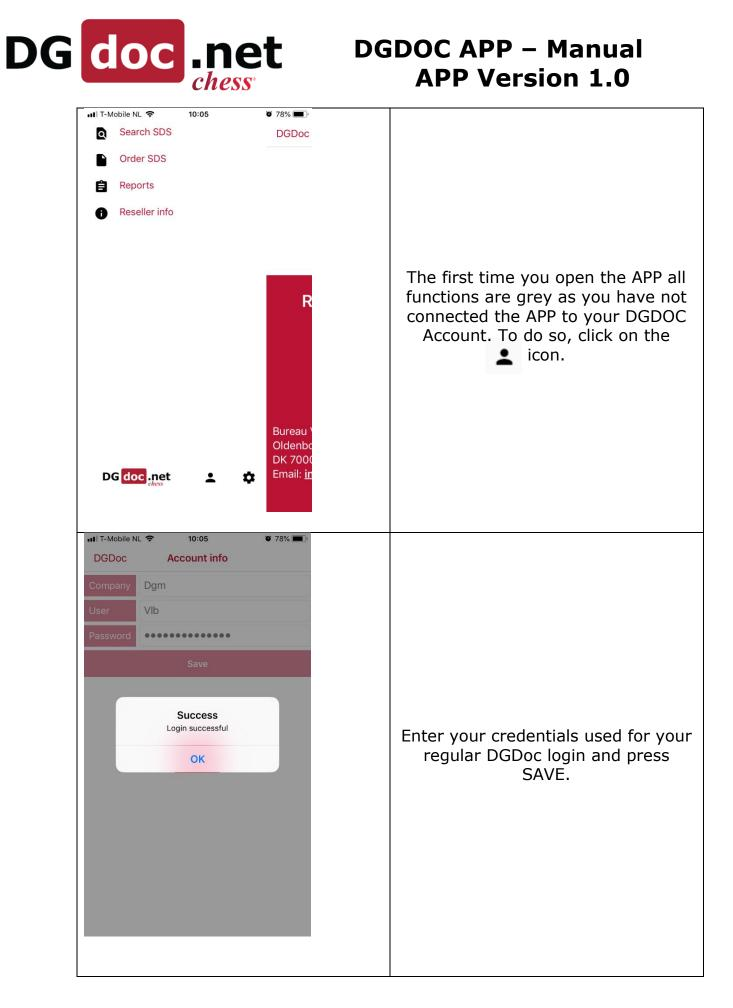


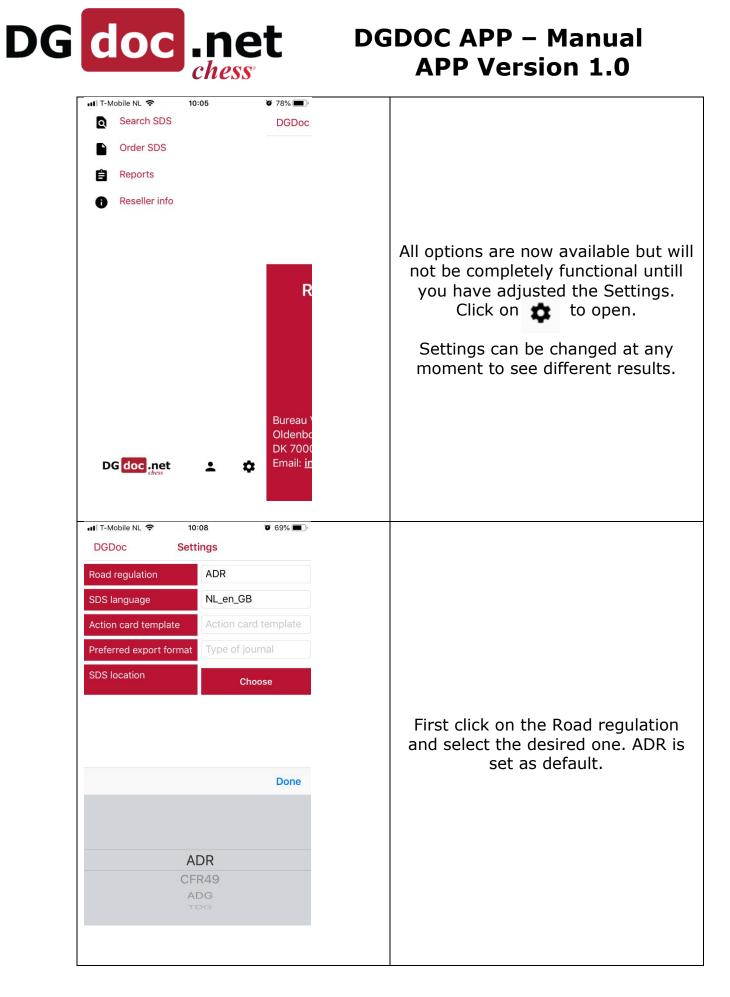
DGDOC APP – Manual APP Version 1.0

The DGDOC APP can be found in the Google Play Store or the Apple App Store. Search for: DGDOC

Once installed and opened, the following options and screens are available. This manual will explain the meaning and usage of the functions.









DGDOC APP – Manual APP Version 1.0

IT-Mobile NL	
Road regulation ADR	
SDS language NL_en_GB	
Action card template Action card template	
Preferred export format Type of journal	Secondly click on the SDS language
SDS location Choose	field to set the desired SDS language to use. You will only see the available languages assigned to your account. Click on the language to select.
Done	DK_en_GB for instance is Denmark
LT_ILT LV_IV_LV NL_nI_NL NL_en_GB NO_en_GB	in English UK language.
Image: Note of the second section of the second section of the second section of the second seco	Next is to set the Action Card template you want to use. Also here, click on the field and select the template to save.
Office	



IT-Mobile NL	
Road regulation ADR	
SDS language GB_en_GB	
Action card template Office	
Preferred export format Type of journal	
SDS location Choose	Following, set the Export type.
Done	You can choose between XML or PDF. If XML is not available, the APP will use PDF.
Xml	
Pdf	
111 T-Mobile NL 🗢 10:09 0 69% 🗩	
DGDoc Settings	
F 🔽 DGOffice	
Coffice	
Site B	
S Warehouse 1	Finally, click on 'Choose Location' to
Confirm	load your location tree. If > is shown in front of a location, you can
	click on that to open the sublocation list. Select the desired location and press CONFIRM.
	Settings can be adjusted at any
	moment.



11 T-Mobile NL 중 10:09 @ 64% ■)	
DGDoc Search SDS	
Q Search by Trade Name	
Search by Trade name	
Trade name Supplier	
	First option available is the Search for an SDS in the language and
Done	location as set before.
	You can change the Search by
	option by clicking on the shown
CAS number	option, in the example 'Trade name'
X ref	This will open the list of available
	search options. Click on the desired option.
∎II T-Mobile NL 🗢 10:10 🖉 62% 🔳	click on the desired option.
DGDoc Search SDS	Next type in the search term, in the example 'brake', and press enter on
Q Brake S Cancel	your keyboard.
Search by Trade name	The result of your search will be
Trade name Supplier	shown in the list below.
BRAKE CLEANER DGM Software	Clicking on the > icon in front of the
S	result will show you the options
SDS AC Risk	available for that SDS.



S DGDoc → III ⇒ 10:10 ⇒ 62% ■	
le dgoffice.net C	
DG Office.net	
Safety Data Sheet BRAKE CLEANER - 500 ML Aware der 20521	
SECTION 1: Mentification of the substance/preparation and of the companylundertaking 1. Product Mentifier Trade-same: BMAC CLEARER-100 M.	
12. Believest tekentified uses of the subdisces or minkers and uses advised against Recommendent series 12. Details of the supplier of the subley data sheet forgetime	
Company: DOUG Selvano Douglandia Advess: Koloni 18 Zay order: 6000 Kulding County: DEMARK 14. Emergiang Telepton Numerica Tae emergiang Velations at 6 years 44 9759 9760 SECTION 27: Maxanda Galandia Falloni 13. Classification of the sublation of miniture	When clicking on one of the options, the belonging file will be downloaded and opened.
CLP-disadfloaten: Auto Tra. 2010/0113 Bio Orn 1801/01 Bio Ion 1901/2 Fay Oan 1901/2 Auto Tra Tra 2010/01/01 Bio Orn 1801/01 Bio Ion 1901/2 Fay Oan 1901/01 Auto Tra 2010/01/01 Bio Orn 1801/01 Bio Ion 1901/01 Bio Ion 1901/01 Bio Orn 1801/01 Bio Orn 1801/01 Bio Orn 1901/01 Bio Ion 1901/01 Bio Orn 1801/01 Bio Orn 1801/01 Bio Orn 1901/01 Bio Ion 1901/01 Bio Orn 1801/01 Bio Orn 1801/01 Bio Orn 1901/01 Bio Ion 1901/01 Bio Orn 1801/01 Bio Orn 1801/01 Bio Orn 1801/01 Bio Orn 1801/01 Bio Ion 1901/01 Bio Orn 1801/01 Bio Orn 1801/01 Bio Orn 1801/01 Bio Ion 1901/01 Bio Orn 1801/01 Bio Orn 1801/01 Bio Orn 1801/01 Bio Ion 1901/01 Bio Orn 1801/01 Bio Orn 1801/01 Bio Orn 1801/01 Bio Ion 1901/01 Bio Orn 1801/01 Bio Orn 1801/01 Bio Orn 1801/01 Bio Ion 1901/01 Bio Orn 1801/01 Bio Orn 1801/01 Bio Orn 1801/01 Bio Ion 1901/01 Bio Orn 1801/01 Bio Orn 1801/01 Bio Orn 1801/01 Bio Ion 1901/01 Bio Orn 1801/01 Bio Orn 1801/01 Bio Orn 1801/01 Bio Orn 1901/01 Bio Orn 1801/01 Bio Orn 1801/01 Bio Orn 1801/01 Bio Orn 1901/01 Bio Orn 1801/01 Bio Orn 1801/01 Bio Orn 1801/01 Bio Orn 1901/01 Bio Orn 1801/01 Bio Orn 1801/01 Bio Orn 1801/01 Bio Orn 1801/01 Bio Orn 1901/01 Bio Orn 1801/01 Bio Orn 1801/0	As the download is a PDE, it can be
Causes demang to longers through prolonged of repeated exposure. Yory taxie to aquate: the with long lating effects.	As the download is a PDF, it can be distributed via email or other apps.
Dignasses and driss the skin. Repeated exposure may cause skin dryness or oracking. 2.2. Label demants Pictograms	
10	
III T-Mobile NL 🗢 10:11 🛛 62% 🗩	
Search SDS Risk	
Hazard class N/A	
Expose class 2	
Date 06/07/2016	
Evaluated by KGJ	
Comment	When the Risk icon is available and
Document End user Agreement.pdf Open	selected, the RISK screen will open in the APP, showing the relevant information as well as attached files which can be opened/downloaded on your device
Health Safety Environment	



DGDOC APP – Manual APP Version 1.0

